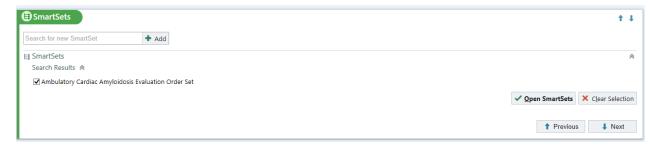
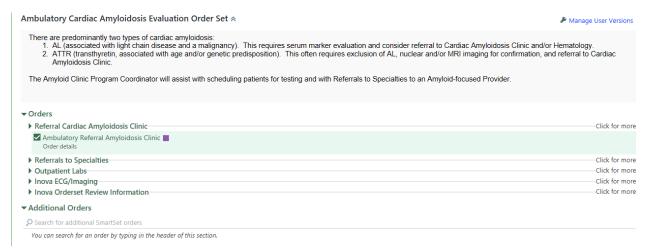
## **Smart Set Ambulatory Cardiac Amyloidosis Evaluation Order Set**

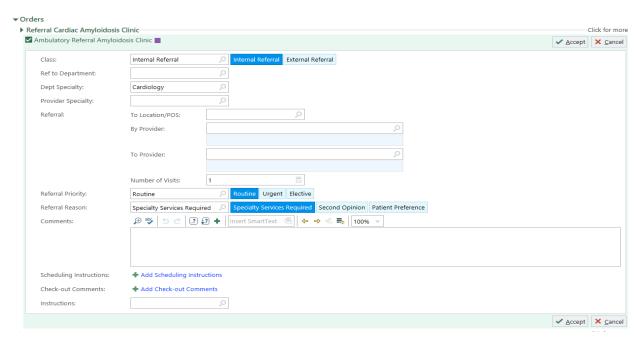
## Under Plan tab go to "SmartSets" and search by "amyloid"



## Open the order set for all the order options to appear.



The referral ambulatory referral to Amyloidosis Clinic drops into a work queue monitored by the Amyloid Clinical Coordinator who reaches out to schedule the patient.



## Referrals to Specialists section allow referrals to be made to specialist partners: Hematology, Nephrology, Neurology, Genetics and Palliative Care

▼ Orders	
Referral Cardiac Amyloidosis Clinic	Click for mo
☑ Ambulatory Referral Amyloidosis Clinic ☐ Order details	
▼ Referrals to Specialties	
☐ Ambulatory referral to Hematology (Amyloid Program Coordinator to schedule)	
☐ Ambulatory referral to Nephrology (Amyloid Program Coordinator to schedule)	
☐ Ambulatory referral to Neurology (Amyloid Program Coordinator to schedule)	
☐ Ambulatory referral to Genetics (Amyloid Program Coordinator to schedule)	
Ambulatory referral to Palliative Medicine (Amyloid Program Coordinator to schedule)	
Outpatient lab section offers labs specific to the cardiac amyloidosis work up.	
▼ Orders	
▶ Referral Cardiac Amyloidosis Clinic	Click for more
✓ Ambulatory Referral Amyloidosis Clinic  Order details	
▶ Referrals to Specialties	Click for more
▼ Outpatient Labs	
☐ Free Kappa and Lambda Light Chains w Ratio Quantitative ■	
☐ Immunofixation electrophoresis, Serum ■	
☐ Urine Free Kappa-Lambda, Random	
☐ URINE IMMUNOFIXATION ■	
☐ Troponin I ■	
□ NT-proBNP ■	
INOVA ECG/Imaging offers imaging specific to the cardiac amyloidosis work up.  ▼ Orders  ▶ Referral Cardiac Amyloidosis Clinic  ☑ Ambulatory Referral Amyloidosis Clinic	Click for mor
Order details	
<ul> <li>Referrals to Specialties</li> <li>Outpatient Labs</li> </ul>	Click for mor
▼ Inova ECG/Imaging	Circle for mor
☐ ECG 12 lead ■	
☐ Echo Adult TTE Comp 2D M-Mode CLR DOP WAV W Myocard Strain (\$\$\$) ■ Expected: 2 Weeks, Expires: 1 Year, Ancillary Performed	
NM PYP Amyloidosis Spect (\$\$\$\$) ■ Expected: 2 Weeks, Expires: 1 Year, Ancillary Performed	
MRI Cardiac Mrph + Function WWO Contrast (\$\$\$\$\$)  Expected: 2 Weeks, Expires: 1 Year, Ancillary Performed Reason for Exam: Heart failure, known or suspected, initial workup, T1 mapping to Evaluate for Cardiac Amyloidosis	